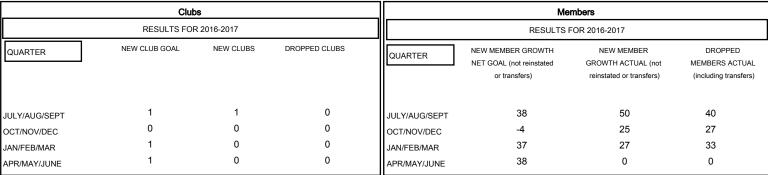


MONTHLY MEMBERSHIP PROGRESS REPORT

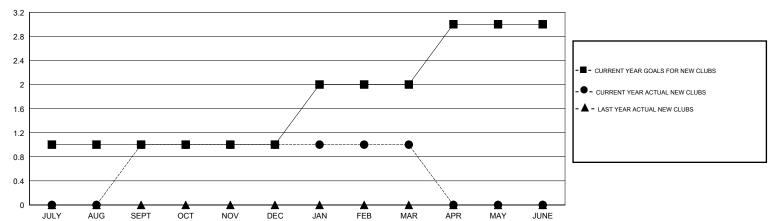
District 36 G

Results as of: 3/31/2017

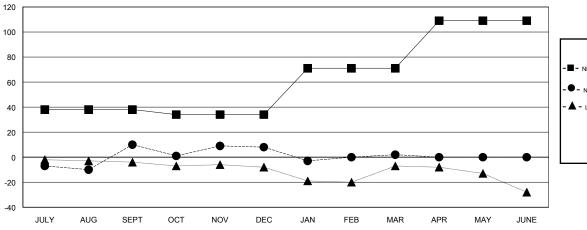




GOALS AND ACTUAL NEW CLUBS CUMULATIVE



GOALS AND ACTUAL MEMBERS CUMULATIVE



-	NEW MEMBER GROWTH NET GOAL
•-	NEW MEMBER GROWTH ACTUAL
▲-	· LAST YEAR MEMBERSHIP ACTUAL

DROPPED CLUBS: 0	
DROPPED MEMBERS	
DECEASED	6
CLUB CANCELLED	0
OTHER	94
TOTAL	100

21 CLUBS OF 31 ADDED 1 OR MORE	GENDER DISTRIBUTION		
W MEMBERS	MALE	558 (60.39%)	
	FEMALE	366 (39.61%)	
CLICK HERE FOR CUMULATIVE	TOTAL FAMILY UNIT MEMBERS		254
MEMBERSHIP DATA	FAMILY MEMBERS PAYING HALF		128

DUES